Student Satisfaction Survey (2021-22)

Dear Students

Internal Quality Assurance Cell, Maharaja Agrasen College is conducting this Student Satisfaction Survey which will help to upgrade the overall quality in higher education in the college. You have to respond to all the questions given in this survey based on last year/semester (2021-22) passed by you.

* Re	equired
1.	Course *
	Mark only one oval.
	BA Programme
	BA(H) Business Economics
	BA(H) English
	BA(H) Journalism
	BA(H) Hindi
	BA(H) Political Science
	BCom (H)
	BSc (H) Electronics
	BSc Mathematical Science
	BSc Physical Science
	Advanced Diploma
2.	Does the college provide multiple opportunities to learn and grow? *
	Mark only one oval.
	Yes
	No

3.	Were you informed about the course and programme outcomes? *			
	Mark only one oval.			
	Yes			
	◯ No			
4.	How often is the monthly attendance of the students displayed on college website * / notice board/ informed by faculty?			
	Mark only one oval.			
	Every month			
	Usually			
	Occasionally			
	Rarely			
5.	Was adequate time given to prepare and submit the assignments/presentations or * prepare for tests?			
	Mark only one oval.			
	Yes			
	No			
6.	How much syllabus was covered in the class tests? *			
	Mark only one oval.			
	90% to 100%			
	80% to 90%			
	70% to 80%			
	60% to 70%			
	Below 60%			

/.	was your performance in assignments/ presentations/ class tests discussed with you?	*
	Mark only one oval.	
	Yes	
	○ No	
8.	Does the college provide adequate opportunities to identify your strengths and encourage you with providing right level of challenges?	*
	Mark only one oval.	
	Yes	
	○ No	
9.	Does the college take active interest in promoting internship, industry interaction, field visit opportunities for students?	*
	Mark only one oval.	
	Yes	
	No	
10.	The college makes effort to engage students in the monitoring, review and continuous quality improvement of the teaching learning process.	*
	Mark only one oval.	
	Strongly agree	
	Agree	
	Neutral	
	Disagree	

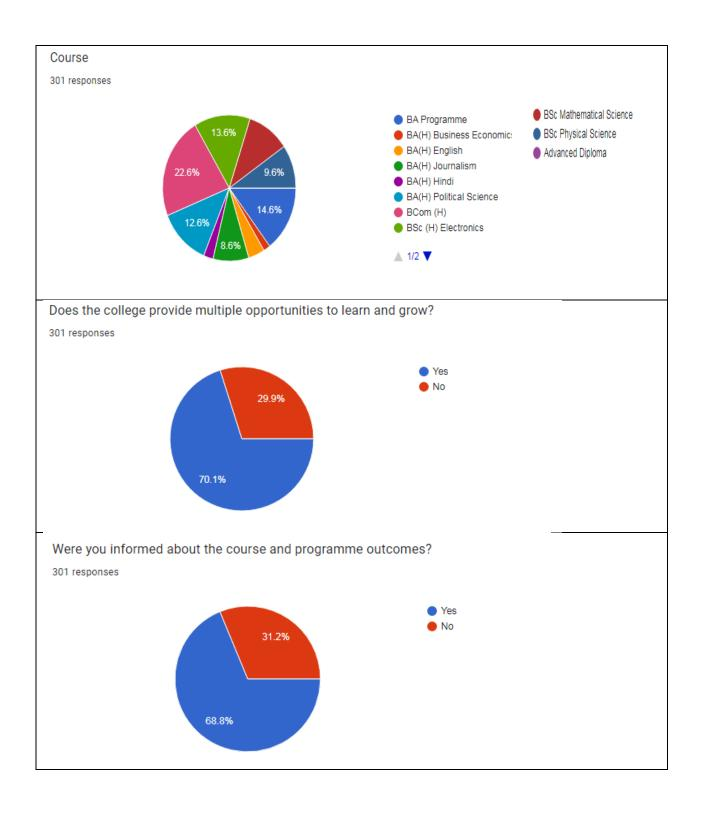
11.	The college / teachers use student centric methods, such as experiential learning, participative learning and problem solving methodologies for enhancing learning experiences.	*
	Mark only one oval.	
	To a great extent	
	Moderate	
	Some what	
	Very little	
12.	The college encourages you to participate in extracurricular/ sports activities through various societies / clubs.	*
	Mark only one oval.	
	Strongly agree	
	Agree	
	Neutral	
	Disagree	
13.	Efforts are made by the college to inculcate soft skills, life skills and employability skills to make you ready for the world of work.	*
	Mark only one oval.	
	To a great extent	
	Moderate	
	Some what	
	Very little	

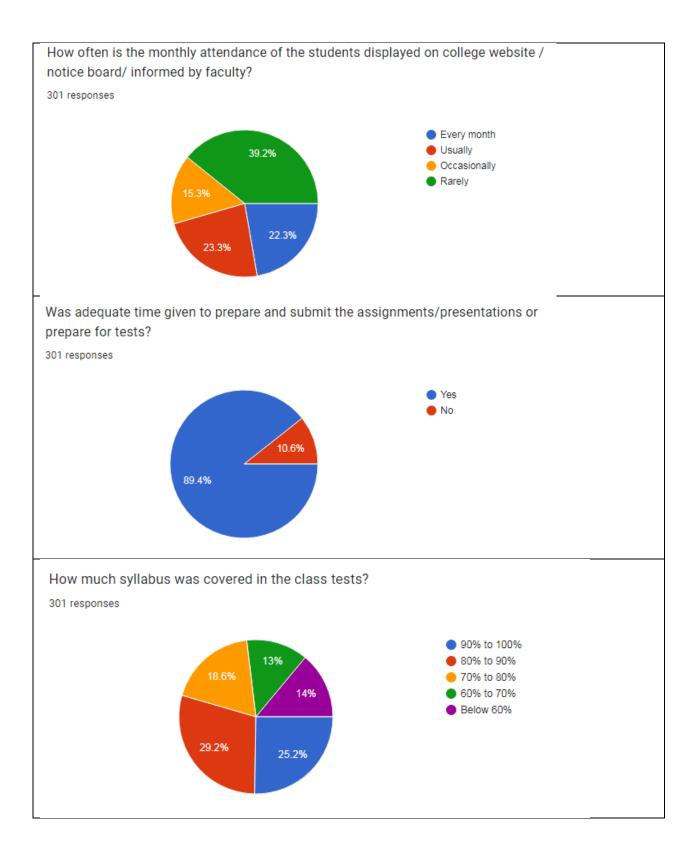
14.	what is the extent of use of ICT tools such as LCD projector, Multimedia, etc. while teaching in the college.	*
	Mark only one oval.	
	To a great extent	
	Moderate	
	Some what	
	Very little	
15.	Are you satisfied with facilities being provided by the college such as - Bus pass,Scholarships, Student Aid fund etc?	*
	Mark only one oval.	
	Yes	
	○ No	
	Maybe	
16.	Do you visit the college website for updates regarding notices/ important information?	*
	Mark only one oval.	
	Yes	
	No	
17.	Rate the medical facility available in college. *	
	Mark only one oval.	
	Good	
	Average	
	Poor	

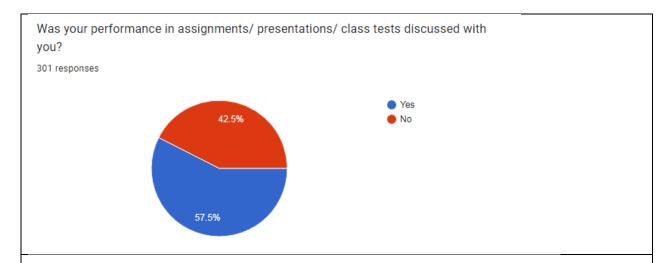
18. Rate the availability of books available in the college library. *				
	Mark only one oval.			
	Good Average Poor			
19.	Rate the availability of journals available in the college library. *			
	Mark only one oval.			
	Good			
	Average Poor			
	FOOI			
20.	Rate the ease of admission process /re-admission process in College. *			
	Mark only one oval.			
	Good			
	Average			
	Poor			
21.	Rate the internet facility available in college. *			
	Mark only one oval.			
	Good			
	Average			
	Poor			

22.	Are you satisfied with the service of dealing assistant/ help desk personnel at the * admin counter?				
	Mark only one oval.				
	Yes				
	○ No				
23.	Is adequate drinking water available in the college? *				
	Mark only one oval.				
	Yes				
	○ No				
	Maybe				
24.	Do you feel the college campus is safe and secure? *				
	Mark only one oval.				
	Yes				
	◯ No				
25.	The overall quality of teaching-learning process in the college is very good. *				
	Mark only one oval.				
	Strongly agree				
	Agree				
	Neutral				
	Disagree				

Student Satisfaction Survey Academic Year 2021-22

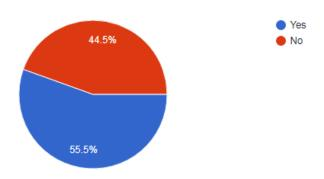






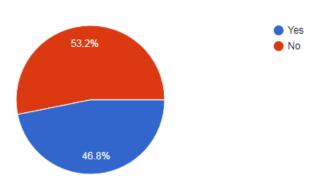
Does the college provide adequate opportunities to identify your strengths and encourage you with providing right level of challenges?

301 responses



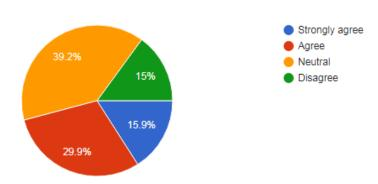
Does the college take active interest in promoting internship, industry interaction, field visit opportunities for students?

301 responses



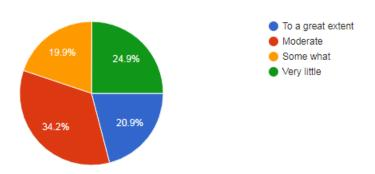
The college makes effort to engage students in the monitoring, review and continuous quality improvement of the teaching learning process.

301 responses



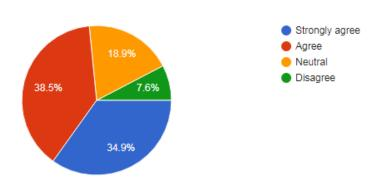
The college / teachers use student centric methods, such as experiential learning, participative learning and problem solving methodologies for enhancing learning experiences.

301 responses



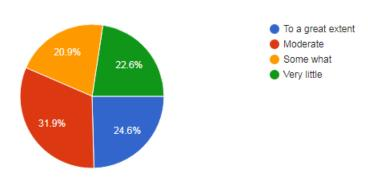
The college encourages you to participate in extracurricular/ sports activities through various societies / clubs.

301 responses



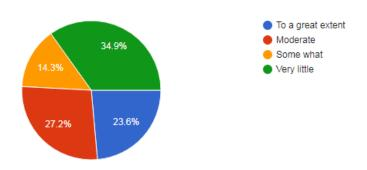
Efforts are made by the college to inculcate soft skills, life skills and employability skills to make you ready for the world of work.

301 responses



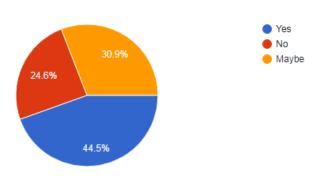
What is the extent of use of ICT tools such as LCD projector, Multimedia, etc. while teaching in the college.

301 responses



Are you satisfied with facilities being provided by the college such as - Bus pass, Scholarships, Student Aid fund etc?

301 responses



Do you visit the college website for updates regarding notices/ important information? 301 responses Yes No 20.3% 79.7% Rate the medical facility available in college. 301 responses Good Average Poor 54.2% 26.2% Rate the availability of books available in the college library. 301 responses Good 44.2% Average Poor 48.8% Rate the availability of journals available in the college library. 301 responses Good Average 45.5% Poor

47.2%

